Cleaner. Safer. Greener." Products manufactured for





Envita. **Nitrogen** Now. In Every Cell.



The only **N-fixing** 

bacteria that works from within the plant applied in furrow OR foliar, and across crops to supplement nitrogen where and when it's needed.







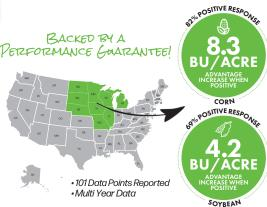












\*\*Results may vary by location and growing conditions.\*\*

## APPLICATION RATES


• In Furrow: 0.80 fl. oz. per acre

• Foliar: 0.80 fl. oz. per acre

**Guaranteed Analysis** 

Packaging: 32 ounce bladder 4 per case.

**32 ounce bladder** treats 40 acres



1) Atmospheric N2 was labelled "marked" and added to a growth chamber with corn.

2) Envita fixing labelled 9 (pink) Nitrogen in plant

### In Furrow Starter Fertilizer Tank Mix Directions:

Compatible with most starter fertilizers. Always perform jar test to confirm mixture compatibility. For best results follow product mixing protocol listed below:

Load starter fertilizer into application tank.

## Step 2:

Load 1 - 2.5 gallons of water per acre into application tank. Low salt fertilizers require less water, while higher salt fertilizers such as 10-34-0 require higher levels of water to buffer the salt's impact on the bacteria.

Load 0.80 ounces (32 ounce bladder treats 40 acres) of Envita into the fertilizer/water mixture in the application tank.

# DO NOT ADD ENVITA DIRECTLY INTO FERTILIZER BEFORE ADDING WATER.

\* The amount of time Envita is mixed with fertilizer in a tank is critical to the success of the product. For best results apply mixture of fertilizer, water, and Envita within 6-8 hours.

# **Foliar Application Directions:**

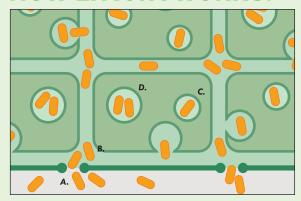
- Envita is compatible with most herbicides, insecticides, and fungicides. Perform a jar test to confirm compatibility.
- If possible avoid mixing with Group 4 herbicides, however Performance Guarantee will still apply if used with Group 4 herbicides.
- Apply Envita between the V2-V6 stage in corn & V2-V4 stage in soybeans.
- Apply Envita with 15-20 gallons per acre of water for best results.
- · Use a non-ionic surfactant for best results.
- Follow best spraying practices: Avoid heavy dews, extreme heat & humidity,

# CAUTION: SHOULD NOT USE IN COMBINATION WITH UREA PRODUCTS. DO NOT APPLY FOLIAR WITH 28% OR 32% UAN.

### Storage and Use:

**DO NOT FREEZE.** Store between 39° and 76° F out of the sun. Do not open until ready to use. Shake container well before using. Keep jugs upright. This fluid contains living organisms, so be mindful that it may have an odor and is perishable.

# **ENVITA WORKS:**



Envita can be applied in furrow at planting or sprayed on growing plants. It quickly establishes within the plant and grows with the plant as it matures. Unlike rhizobia which does not begin forming nodules until the root system is taking form, Envita starts to fix nitrogen very quickly and lasts all season long. This provides the plant with an additional source of nitrogen during critical growth periods where nitrogen loss may occur due to environmental conditions

- **A.** Envita enters the plant through the root zone (in-furrow application) or leaf stomata (foliar application)
- **B.** Envita bacteria works its way into the plant cell and colonies within the actual cell
- **C.** Envita bacteria creates small vesicles or "air pockets" within the plant cell that have the ability of capturing nitrogen from the atmosphere
- **D**. Envita repopulates within the cell